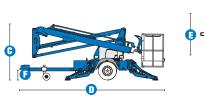
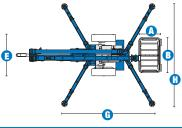



# **Specifications**





MODEL	<b>TZ™-</b> ;	TZ™-34/20	
MEASUREMENTS	Metric	US	
Working height*	12.36 m	40 ft	
Platform height	10.36 m	34 ft	
Entry height - extended	16 cm	6.4 in	
Horizontal reach	5.59 m	18 ft 4 in	
Clear out reach	4.09 m	13 ft 5 in	
Up-and-over clearance	4.90 m	16 ft 1 in	
Platform length	68 cm	2 ft 2.8 in	
B Platform width	1.12 m	3 ft 8 in	
🕒 Height - stowed	1.94 m	6 ft 4.5 in	
Length - stowed	5.50 m	18 ft .5 in	
Width - stowed	1.45 m	4 ft 9.1 in	
Ground clearance	24 cm	9.5 in	
CLength - outrigger footprint	3.26 m	10 ft 8.4 in	
🕕 Width - outrigger footprint	3.59 m	11 ft 9.4 in	



#### PRODUCTIVITY

Lift capacity - standard	200 kg	440 lbs	
		110 100	
Lift capacity - rotating platform	181 kg	400 lbs	
Self levelling platform	standard	standard	
Platform rotation option 90° mechanical	90° mechanical		
AC power to platform	standard	standard	
Turntable rotation	359° non-continuous		
Outrigger levelling capability	11°	11°	
Towing speed rate	97 km/h	60 mph	
Tongue weight	74 kg	163 lbs	
Surge and parking brakes	standard	standard	
Controls	variable speed system		
Tyre size	185 R14C tyres		
Coupler	50 mm ball coupler		

POWER			
Power source	24 V DC (four 6	24 V DC (four 6 V 225 Ah batteries)	
Hydraulic tank capacity	14.75 L	3.85 gal	
Hydraulic system capacity	17 L	4.5 gal	

WEIGH1**		
	1,438 kg	3,170 lbs
Unit weight modifiers for main options	Bicycle guard: add 15 kg (32 lbs)	
	Full size spare tyre: add 27 kg (60 lbs)	

STANDARDS COMPLIANCE

CE EN280, PB-10-611-03

\* The metric equivalent of working height adds 2 m to platform height. U.S. adds 6 ft to platform height.

\*\* Weight will vary depending on options and/or country standards.



# TRAILER-MOUNTED Z-BOOMS TZ<sup>™</sup>-34/20

# **Features**

# EASILY CONFIGURED TO MEET YOUR NEEDS

#### **PLATFORM OPTIONS**

- Aluminium .68 x 1.12 m (26.8 x 44 in)
- 90° mechanical platform rotation

#### POWER

• 24 V DC power source

#### **COUPLER OPTIONS**

• 50 mm ball coupler

#### **TYRE**

• 185 R14C tyres

### **STANDARD FEATURES**

#### **MEASUREMENTS**

- 12.36 m (40 ft) working height
- 5.59 m (18 ft 4 in) horizontal reach
- Up to 200 kg (440 lb) lift capacity

#### PRODUCTIVITY

- Industry leading working envelope
- Extension boom
- Self-levelling platform
- Variable speed control system
- AC wiring to platform
- Hydraulic outriggers
- Automatic 11° levelling system
- Outrigger interlocks
- Mechanical parking brake
- Hydraulic surge brakes
- Auxiliary pump down
- 50 mm ball coupler
- Dual jockey wheels
- 359° non-continuous turntable rotation
  Easy to access batteries
- Easy to acces
- Hour meter
- Tilt alarm / sensorForklift pockets
- Illuminated outrigger indicators
- Certified load sensor
- Wheel chocks
- Spare tyre
- Battery charge indicator (BCI)
- Descent alarm
- Automatic battery charger

# POWER

 24V DC power source (four 6V 225 Ah batteries)



# **OPTIONS & ACCESSORIES**

#### PRODUCTIVITY

- 90° mechanical platform rotation
- Fluorescent tube caddy\*
- Operational warning beacon package
- Low temperature cut-out module
- Non-marking outrigger footpads
- Horn
- Tool tray
- Bicycle guard\*\*

\* Available aftermarket only

\*\* Standard in The Netherlands, France, Denmark

#### **Enquiries from Europe:**

Tel: +31 165 519 361 Fax: +31 165 511 148 Email: AWP-InfoEurope@terex.com

#### **Offices:**

#### **France**

Tel: +33 (0)2 37 26 09 99 Fax: +33 (0)2 37 26 09 98

#### Germany

Tel: +49 (0)4221 491 810 Fax: +49 (0)4221 491 820

#### Spain

Tel: +34 93 572 50 90 Fax: +34 93 572 50 91

#### **Scandinavia**

Tel: +46 31 57 51 00 Fax: +46 31 57 51 04

#### **The Netherlands**

Tel: +31 165 519 361 Fax: +31 165 511 148

#### UK

The Maltings Wharf Road Grantham NG31 6BH UK Tel: +44 (0)1476 584333 Fax: +44 (0)1476 584334

#### **Middle East**

Tel: +971 4 399 0381 Fax: +971 4 399 0382 Email: AWP.Infome@terex.com

#### **Russia & CIS countries**

Tel: +7 495 660 32 30 Fax: +7 495 660 32 29 Email: info@terexrus.ru

### Corporate Headquarters: United States

18340 NE 76th Street P.O. Box 97030 Redmond, WA USA 98073-9730 Tel: +1 425 881-1800 Fax: +1 425 883-3475

#### **Distributed By:**

Effective date: August, 2011. Product specifications and prices are subject to change without notice or obligation. The photographs and/or drawings in this document are for illustrative purposes only. Refer to the appropriate Operator's Manual for instructions on the proper use of this equipment. Failure to follow the appropriate Operator's Manual when using our equipment or to otherwise act irresponsibly may result in serious injury or death. The only warranty applicable to our equipment is the standard written warranty applicable to the particular product and sale and we make no other warranty, expressed or implied. Products and services listed may be trademarks, service marks or trade-names of Terex Corporation and/or their subsidiaries in the U.S.A. and many other countries. Genie is a Registered Trademark of Terex South Dakota, Inc. © 2011 Terex Corporation.